
Daily Loss Advisor

Wetstock Management Services with exclusive Fuel Finder[™] Technology







Daily Loss Advisor with Fuel Finder[™] Technology Quickly identify controllable sources of fuel loss

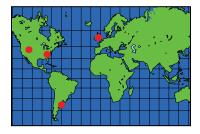


No start-up costs - analyzes data from your existing TLS-350R

- Daily Loss Advisor takes advantage of your existing TLS-350R[®] investment.
- Sites may report data with the advanced TLS-350R[®] platform with communications module (sitefax modem, IP card, satellite card).
- FMS polling servers poll the TLS-350R[®] daily to retrieve the necessary data for analysis at a pre-determined time.

Uses the most precise data to deliver the best results

- Best in class loss detection technology
- Features Accuchart[™] to ensure that tank chart accuracy, making inventory variance transparent and difficult to mask
- Analysis based on hourly data reconciliation



Largest and most comprehensive FMS infrastructure

- Four centers of excellence in the UK, US and Argentina.
- Over 300 analysts and call center staff to ensure continuous site operation
- Currently monitoring 35,000 fueling sites for leak detection, wetstock management, and fuel logistics
- Total status visibility of all tanks via FMS Online and automated reporting capability

Management by Exception

- Variance threshold set as low as 1% of throughput. Identified fuel losses are grouped according to loss category.
- Customers are notified by E-mail or Web regarding variance sources, along with the recommendation for resolution of the variance.



Dedicated analyst for each customer

- Dedicated analyst assigned to design customized escalation protocol for each customer
- Analyst identifies the root cause of an inventory variance and recommends best course of action
- Analyst monitors variance issues until resolution is complete and the variance is within the acceptable threshold range

Loss Categories

- **Blend** blend ratio off, blend ratio inverted, programmed incorrectly (POS and BOL data required)
- Meter meter mapping, meter calibration error, meter drift
- Chart Incorrect tank chart data
- Inventory water, inventory too low to register on probe, theft or pilferage
- Equipment stuck float, DIM, communication
- Fuel Loss catastrophic or slow leak from pipe, tank, or sump
- Delivery delivery short, delivery cross drop (BOL data required)



Step 1 Sites polled daily for hourly reconciliation data

By analyzing hourly sales, delivery, and inventory data on a daily basis, our analysts can review and diagnose inventory quickly and accurately. Customers may use their existing TLS-350R to collect site data, or may provide hourly delivery, sales, and inventory data in an agreed upon electronic format, such as electronic file or an automatic posting to FTP servers.

Step 2 Data imported into Fuel Finder[™] algorithms for analysis

Our advanced Fuel Finder algorithms filter tank data with acceptable variances to isolate variances. The system also performs statistical smoothing routines to normalize data to enable more efficient investigation by analysts.

Step 3 Analyst's daily investigation

Each tank that exceeds the specified variance threshold is assigned to the analyst for review. Standard operating protocols are followed to investigate variances for root causes. These protocols may include consultation with the customer to request additional information such as BOL data, meter calibration results, and various other maintenance records for the fueling system. Once root causes are identified, a recommendation is generated and delivered to the customer for review.

Step 4 Analyst's recommendation and follow-up

Once the customer (or designated agent such as ASC) implements the recommendation, the analyst monitors the tanks and confirms variance has returned to threshold. The analyst documents that the issue has been resolved and closed.



Estimated Annual Benefit by Controlling 50% of Fuel Loss

Average Cost per Gallon 1.70 \$ 1.80 \$ 1.90 \$ 2.00 \$ 2.10 \$ 2.20 \$ 2.30 \$ Per Site per Year Throughput Benefits Benefits (Gallons) Benefits Benefits Benefits **Benefits Benefits** \$ 2,766 \$ 2,929 \$ 3,091 \$ 3,254 \$ 3,417 \$ 3,579 \$ 3,742 75,000 3,110 \$ 3,293 \$ 3,476 3,659 \$ 3,842 \$ 4,025 4,208 100,000 \$ \$ \$ 150,000 3,798 4,021 4,245 \$ 4,468 \$ 4,691 \$ \$ \$ \$ 4,915 \$ 5,138 200.000 4,750 \$ 4,486 \$ \$ 5,014 \$ 5,277 \$ 5,541 \$ 5,805 \$ 6,069

Daily Loss Advisor saves you money by helping you control fuel loss. A typical site that loses

fuel loss. A typical site that loses 1% of throughput to unexplained causes can potentially save at least 50% of that loss by addressing controllable factors identified by Daily Loss Advisor.

Daily Loss Advisor Better Data. Better Results.

Daily Loss Advisor offers better ways to identify and manage fuel loss.

Industry-Leading Analysis Tools

Analysts use state-of-the-art tools to provide the most accurate information available about your tanks.

Detailed, Actionable Reports

Detailed charts indicate tank names, locations, capacity, conversion errors, status, delivery overshorts and other sources of tank variance. (BOL required.)

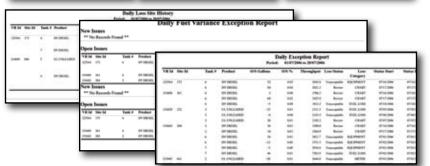
Online 24/7 Report Retrieval

Up to date customer reports are available anytime from FMS Online[™], a secure reporting and web portal for all reports, queries, and data.

Flexible Reporting Options

Online reports feature the "drill down" capability to provide tank level detail for any status.

1 12 2000000000	
A COMPANY AND A REAL PROPERTY AND A REAL PROPE	
and the second	
the second diversion of the second second	
And Anna I Anna	





For more information, visit www.gilbarco.com.



©2006 Gilbarco Inc. • 7300 West Friendly Ave. / PO Box 22087 Greensboro NC • 27420-2087 USA Telephone: 336 547 5000 • Fax: 336 547 5299 www.gilbarco.com • www.veeder.com • www.gasboy.com