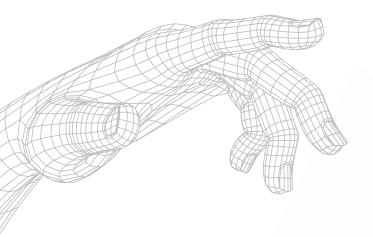
# **ERGO**<sup>™</sup> 75



DESIGNED FOR COMFORT. ENGINEERED FOR PERFORMANCE.




### Performance in Hand.

We set out to completely reinvent the dispenser nozzle and found our inspiration in nature's perfect design—the human hand. The result is the Catlow  $\text{Ergo}^{\text{\tiny{M}}}$  75 family of nozzles.

The Ergo™ 75 nozzle is sleek, streamlined and comfortable – it's the lightest nozzle ever designed. Purpose-built for easy one-handed operation. Built with stronger materials, tested for 3 million test cycles and offered with an industry-leading 24-month warranty.

Ergo family of nozzles support all your fueling needs, including Ethanol blends (up to E25 and E85), Biodiesel blends (up to B10 and B20) and DEF/AdBlue.



## **ERGO**<sup>™</sup> 75

#### DESIGNED FOR COMFORT. ENGINEERED FOR PERFORMANCE.

#### TECHNICAL DATA



#### SPOUT MODELS

ACCECCODIEC

ER75AGA2 | UNLEADED SPOUT | Up to 10% Ethanol Compatible

ER75E25A2 | UNLEADED SPOUT | Up to E25 Compatible

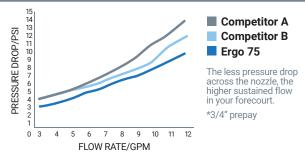
ER75E85A2 | UNLEADED SPOUT | Up to E85 Compatible

ER75ADA2 | LEADED SPOUT FOR AUTO DIESEL

ER75B20A2 | DIESEL SPOUT | Up to B20 Compatible

ER75DXX02 | DIESEL EXHAUST FLUID SPOUT | DEF/AdBlue

#### PRESSURE DROP vs. FLOW RATE\*



#### **Features & Benefits**

- Certified UL/ULC 2586 listed for gasoline, diesel and ethanol blends up to E85 and Biodiesel blends up to B20 to cover all fueling needs
- Unique attitude device (AD) provides automatic safety shut-off if spout is raised above horizontal or if the nozzle falls from the vehicle
- Reinforced stainless steel spout tip and vac-port sensing tip to increase durability and nozzle life
- Climate ready for extreme temperatures (-40°F to 125°F)
- Dual poppet for superior flow control to easily regulate low-flow and accurate fuel dispensing
- Easy one-motion hold-open clip for a true one-handed operation by any user
- 2-piece scuff guard provides impact protection and easy in-field replacement
- · Complimentary splash shield included with all nozzles
- Design working pressure: 50 PSI (3.45 bar) maximum pressure
- · Available in NPT and BSPP threads
- Customer friendly and meets ADA requirements with 66% less force required to start the flow of fuel

ACCESSORIES			
Breakaways	CTM75   3/4" CAM TWIST Magnetic Breakaway	Replacement Spouts	CLS-AD   Auto Diesel Spout with Attitude Device  000-00-0   Placeholder for Ethanol Blend Spout
Swivels	C720 3/4   3/4"M x 3/4"F Twister Swivel C720 compatible with all fuel blends up to E85 & B20	00°	000-00-0   Placeholder for BioDiesel Spout
	ILS   IN-LINE SWIVEL   Compatible with 3/4" nozzles and hoses. UL Certified for gas, diesel B20, E25 and E85	Scuff Guards & Splash Shields Available Pantone® Colors:	RED- 200 C BLUE- 286 C  BLACK- BLACK C YELLOW- 128 C  GREEN- 348 C ORANGE- 144 C  *Other colors available upon request with minimum quantities

